# Honey TSM-DE06M.08 (II)

# **120 HALF-CUT** MONOCRYSTALLINE CELLS



# 20.2% MAXIMUM EFFICIENCY

**0/+5W** POSITIVE POWER TOLERANCE

Founded in 1997, Trina Solar is the world's leading comprehensive solutions provider for solar energy. We believe close cooperation with our partners is critical to success. Trina Solar now distributes its PV products to over 60 countries all over the world. Trina Solar is able to provide exceptional service to each customer in each market and supplement our innovative, reliable products with the backing of Trina Solar as a strong, bankable partner. We are committed to building strategic, mutually beneficial collaboration with installers, developers, distributors and other partners.

### Comprehensive Product And System Certificates

 IEC61215/IEC61730/UL1703

 IEC61701
 Salt Mist Corrosion

 IEC62716
 Ammonia Corrosion

 IEC60068
 Blowing Sand

 IS09001; IS014001; 0HSAS18001





## **High power output**

- Multi busbar technology combined with mono PERC cells
- Reduced BOS costs with higher power bins and
- 1,500V system voltage



## Great for residential rooftop application

- Maximize limited space with up to 202 W/m<sup>2</sup> power density
- Ultra-thin, virtually invisible busbars

## Half-cut cell design brings higher efficiency

- Low thermal coefficients for higher energy yield at elevated operating temperatures
- Reduced interconnection losses



## Highly reliable due to stringent quality control

- Over 30 in-house tests (UV, TC, HF, and many more)
- In-house testing goes well beyond certification requirements
- PID resistant
- 2x100% inline EL ispection

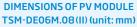
# Certified to withstand challenging environmental conditions


- Salt Mist Corrosion
- Ammonia Corrosion
- Blowing Sand

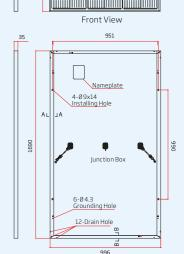


# Honey

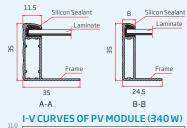
# TSM-DE06M.08(II)

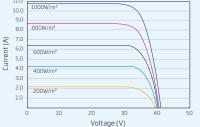




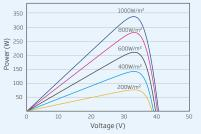








P-V CURVES OF PV MODULE (340 W)





ELECTRICAL DATA @ STC	TSM-325 DE06M.08(II)	TSM-330 DE06M.08(II)	TSM-335 DE06M.08(II)	TSM-340 DE06M.08(II)
Peak Power Watts-PMAX (Wp)*	325	330	335	340
Power Output Tolerance-P <sub>MAX</sub> (W)	0/+5	0/+5	0/+5	0/+5
Maximum Power Voltage-U <sub>MPP</sub> (V)	33.6	33.8	34.0	34.2
Maximum Power Current-IMPP (A)	9.67	9.76	9.85	9.94
Open Circuit Voltage-Uoc (V)	40.4	40.6	40.7	41.1
Short Circuit Current-Isc (A)	10.30	10.4	10.5	10.6
Module Efficiency η <sub>m</sub> (%)	19.3	19.6	19.9	20.2

STC: Irradiance 1000 W/m², Cell Temperature 25 °C, Air Mass AM1.5 \* Measuring tolerance:  $\pm 3\%$ 

ELECTRICAL DATA @ NMOT	TSM-325 DE06M.08(II)	TSM-330 DE06M.08(II)	TSM-335 DE06M.08(II)	TSM-340 DE06M.08(II)
Maximum Power-P <sub>MAX</sub> (Wp)	246	249	253	257
Maximum Power Voltage-UMPP (V)	31.6	31.4	31.5	31.8
Maximum Power Current-IMPP (A)	7.79	7.93	8.01	8.08
Open Circuit Voltage-Uoc (V)	38.1	38.2	38.3	38.7
Short Circuit Current-Isc (A)	8.30	8.39	8.47	8.55

NMOT: Irradiance 800 W/m², Ambient Temperature 20 °C, Wind Speed 1 m/s.

MECHANICAL DATA	
Solar Cells	Monocrystalline
Cell Orientation	120 cells (6 x 20)
Module Dimensions	1690 × 996 × 35 mm
Weight	18.0 kg
Glass	3.2 mm, High Transmission, AR Coated Heat Strengthened Glass
Encapsulant Material	EVA
Backsheet	White
Frame	35mm Black Anodized Aluminum Alloy
J-Box	IP 68 rated
Cables	Photovoltaic Cable 4.0mm², Portrait: N 140mm/P 285mm, Landscape: N 1200 mm /P 1200 mm
Connector	TS4

#### **TEMPERATURE RATINGS**

NMOT (Nominal Module Operating Temperature)	41°C(±3K)
Temperature Coefficient of PMAX	- 0.36%/K
Temperature Coefficient of Uoc	- 0.26%/K
Temperature Coefficient of Isc	0.04%/K

#### **PACKAGING CONFIGURATION**

Modules per box:	30 pieces
Modules per 40' container:	780 pieces

#### WARRANTY


10 year Product Workmanship Warranty 25 year Performance Warranty

(Please refer to product warranty for details)

#### **MAXIMUM RATINGS**

Operational Temperature	-40 to +85°C
Maximum System Voltage	1500 V DC (IEC) 1500 V DC (UL)
Max Series Fuse Rating	20 A
Snow Load	5400 Pa (3600 Pa*)
Wind Load	2400 Pa (1600 Pa*)
*design load with safety factor 1 F	

\*design load with safety factor 1.5 (DO NOT connect Fuse in Combiner Box with two or more strings in parallel connection)



CAUTION: READ SAFETY AND INSTALLATION INSTRUCTIONS BEFORE USING THE PRODUCT.

© 2020 Trina Solar Limited. All rights reserved. Specifications included in this datasheet are subject to change without notice. Version number: TSM\_EN\_2020\_A www.trinasolar.com